RD Bahana Liquid USD





Fund Fact Sheet 30-Apr-25

Effective Date

30 Jun 2014

No of Fund Effective Letter S-324/D.04/2014 Inception Date

27 August 2014 NAB/unit

0.9641 Currency

Type of Fund

Money Market Fund

Total Assets

USD 63.23 Mn
Minimum Investment

USD 1,000 Unit Offered

Valuation Period

Daily ISIN Code

IDN000183506 Custodian Bank

Standard Chartered Bank

Subscription Fee

Max. 0.00%

Redemption Fee Max. 0.00%

Switching Fee

Max. 2.00%

Management Fee

Max. 1.00% p.a.

Max. 0.15% p.a.

Account Number

Standard Chartered Bank 30681472585 Reksa Dana Bahana Liquid

Investment Manager

Bahana TCW is a joint venture company between PT Bahana Pembinaan Usaha Indonesia, a State-Owned Enterprise engaged in investment sector and Trust Company of the West, a leading investment manager from Los Angeles, United States.

Investment Objectives

Generate optimal returns through investments in Money Market Instruments and/or debt securities issued by the Government of the Republic of Indonesia and corporations domiciled in Indonesia with maturities of less than 1 (one) year, each denominated in United States Dollars.

83.65 %

Investment Strategy

Liquidity : 100% BANK MASF
BANK MAYE
BANK MEG
BANK MNC
BANK MNC
BANK MNC
BANK MNC
BANK SASET Allocation
Bonds 16.35 % BANK SYAR

Sector Allocation

Liquidity

Deposit 83.65 % Government 16.35 %

Securities Portfolio (Top 10)*

BANK MASPION INDONESIA - TD 8% BANK MAYBANK INDONESIA - TD 6% BANK MEGA - TD 8% BANK MNC INTERNASIONAL - TD 8% BANK NATIONAL NOBU - TD 8% BANK SYARIAH MEGA - TD 6% BANK UOB INDONESIA - TD 6% BPD RIAU KEPRI SYARIAH - TD 6% BPD SULSELBAR - TD 8% INDOIS25 2.3 10%

Fund Performance (%)

Performance	YTD	1-mo	3-mo	6-mo	1-yr	3-yr	5-yr	S.I.*
BLU	0.95	0.26	0.67	1.44	2.97	7.21	7.81	-2.87
Benchmark**	0.51	0.14	0.38	0.76	1.59	3.95	4.95	9.95

*) Since Inception

Benchmark is 100% of Bloomberg 1 Month Average Deposit Rate Index

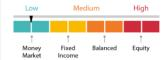
Highest Month Performance	Lowest Month Performance
March 2015	March 2016
1.53	-9.11

Information

Last 1 year performance 2.97%. Benchmark is 100% of Bloomberg 1 Month Average Deposit Rate Index. This fund has reached highest performance 1.53% on March 2015 and reached lowest performance 9.11% on March 2016.



Risk Classification



Avoid high risk investments, want stability, want steady income within one to two years.

Custodian Bank

Standard Chartered Bank has been operating in Indonesia to conduct business as a Commercial Bank since 1968. And has obtained approval to conduct business as a Custodian in the Capital Market based on Decree of the Chairman of Bapepam No. Kep-35 / PM.WK / 1991 dated June 26. 1991.

Investment Risk

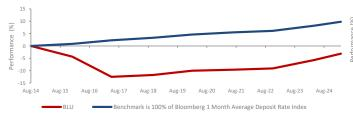
- Risk of Changes in Economic and Political Conditions
- Credit, Industry and Market Risks
- Risk of Dissolution and Liquidation
- Liquidity Risk
- Interest Rate Risk
- Risk of Changes in Tax Regulations & Other Regulations

Benefits of Mutual Fund Products

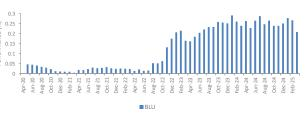
- 1. Professional management
- Investment diversification
 Value growth potential
- Ease of transaction
- 5. The minimum nominal investment is relatively affordable

For further information please contact Bahana TCW

Fund Performance Since Inception



Monthly Performance in the Last 5 Years



Confirmation letter of mutual fund subscription, mutual fund redemption, and mutual fund switching are legal proof of mutual fund ownership that is issued or sent by a Custodian Bank. In the event that there is a Securities Ownership Reference Facility (AKSES), Unit Holders Participant may see mutual fund ownership in https://akses.ksei.co.id/

INVESTMENT THROUGH MUTUAL FUNDS CONTAINS RISK. PROSPECTIVE INVESTORS MUST READ AND UNDERSTAND THE PROSPECTUS PRIOR TO DECIDING TO INVEST IN MUTUAL FUNDS. PAST PERFORMANCE DOES NOT REFLECT THE FUTURE PERFORMANCE. AUTHORITY OF FINANCIAL SERVICES DOES NOT GIVE ANY STATEMENT OF APPROVING OR NOT APPROVING THESE EFFECTS, ALSO NOT STATING THE TRUTH OR ADEQUACY OF THE CONTENTS OF THIS MUTUAL FUND. EVERY STATEMENT CONCERNING THESE TERMS IS A BREACH OF LAW. Mutual Funds are Capital Market products and are not products issued by Selling Agents/Banking. Selling Agents of Mutual Funds are not responsible for the claims and risks of managing the mutual funds portfolio carried out by the Investment Manager. This Fund fact Sheet does not replace the Mutual Funds Prospectus and has been prepared by PT Bahana TCW Investment Management and offer to buy or sell. All information contained in this document is presented correctly. If necessary, investors are advised to seek professional opinion before making an investment decision. Past performance is not necessarily a guide to future performance, nor is it an estimate made to indicate future performance or trends. PT Bahana TCW Investment Management as an Investment Manager is registered and supervised by OJK.

PT Bahana TCW Investment Management

Best Overall Asset & Fund Manager (2015-2023) — Alpha Southeast Asia Awards

Graha CIMB Niaga, 21st Floor. Jl. Jendral Sudirman Kav. 58, Jakarta 12190, Indonesia Telp: +6221 2505277 • Fax: +6221 2505279 • Instagram: bahana_tcw • Email: bahana tcw@bahana.co.id • Prospectus: bahanatcw.com